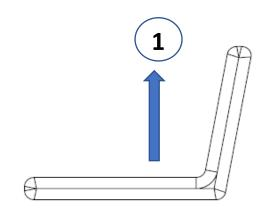
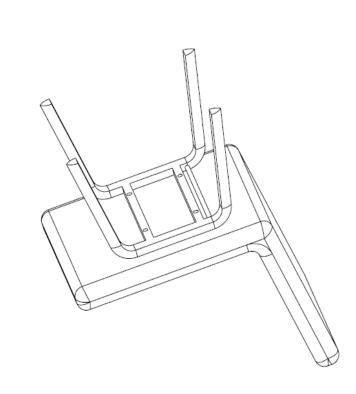
## Padded Chair Instruction



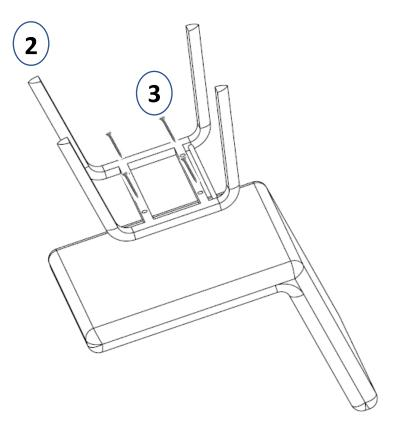


NO:	ITEM DESCRIPTION	ITEM_PIECE
1	UPPER OF CHAIR ( <u>PED</u> )	1
2	METAL LEG	1
3	3,5X30 SCREW	4

1) Metal part adjust to chair back side



**FINAL VIEW** 



2) Chair leg adjust to padded part center .

3) Fix with 3,5x30mm screw